Louisiana Prescription Monitoring Program

Practitioner Diversion Awareness Conference (PDAC)

New Orleans, LA

Oct. 21-22, 2019

Discussion Guide

Introduction

Mandatory Use Law

Access & Disclosure of PMP Information

Practitioner Resources

Introduction

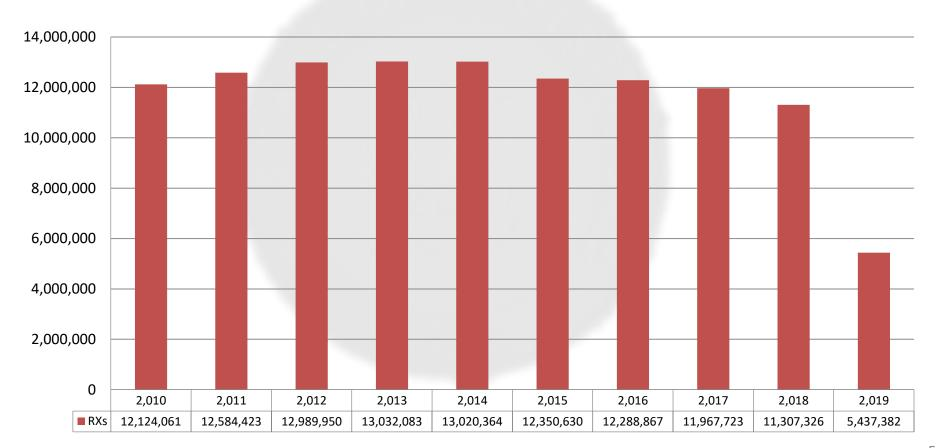
- Implementation
- Dispenser Reporting & Exclusions
- Historical Trends
- Interstate Connections
- Intrastate Integration

Historical Trends

- Total number of prescriptions finally trending just under one million per month.
- Opioid prescription count finally trending downward since 2015 – but look at stimulants.
- Number of prescribers and dispensers using the system continues to increase, now with 22,500 (74% of eligible clients).
- Number of queries per unit of time continues to increase, now averaging 45,000 per day.

Number of Eligible Prescription Transactions Reported to the PMP

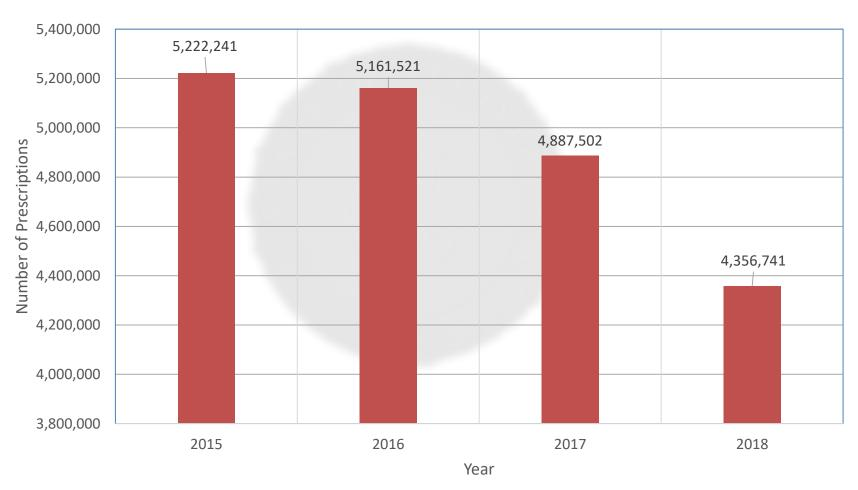
Total Reported: 134,277,579 (01/01/2008 through 06/30/2019)



Opioid Prescriptions* Dispensed to Louisiana Residents

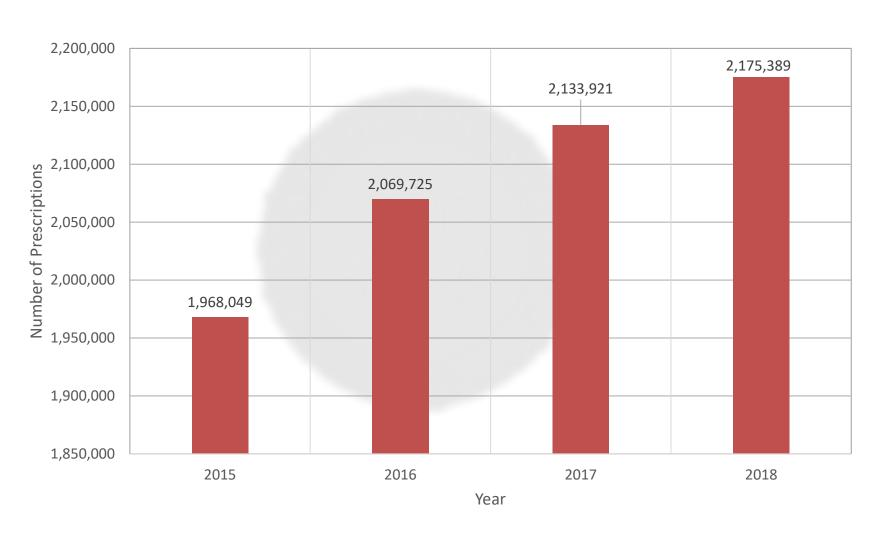
(*Prescription counts based on the following AHFS Drug Classes:

Opiate Agonist and Antitussives without DM products. Opiate Partial Agonist not included)



Stimulant Prescriptions* Dispensed to Louisiana Residents

(*Prescription counts based on the following AHFS Drug Classes: Amphetamines, Amphetamine Derivatives, and Respiratory & CNS Stimulants)



PMP User Stats for 2019Q2 (04/01/2019 - 06/30/2019) Number of Provide

Pharmacist (PST)

Totals

Pharmacist's Delegate

	Number of Providers	Number of Providers	Number of PMP Requests	Number of PMP Requests
	<u>Eligible</u>	with PMP <u>Active</u>	by Providers	by Providers
	for PMP Access	Access Privileges	through <u>AWARxE</u> ™	through <u>GATEWAY</u> ™
PMP Role Title - Healthcare Provider	(as of 06/30/2019)	(as of 06/30/2019)	During 2019Q2	During 2019Q2
Physician (MD, DO)	13,149	8,767	401,705	2,023,067
Nurse Practitioner (APRN)	3,435	2,675	94,087	317,520
Dentist (DDS)	2,224	1,531	6,249	657
Physician Assistant (PA)	928	688	30,021	34,675
Optometrist (OD)	360	154	7	0
Podiatrist (DPM)	163	111	520	0
Medical Psychologist (MP)	91	83	5,469	0
Medical Intern/Resident	1,047	1,029	2,790	0
Prescriber's Delegate	NA	2,368	204,522	NA
Pharmacist (PST)	9,255	4,246	522,828	364,003
Pharmacist's Delegate	NA	926	41,913	NA
Totals	30,652	22,578	1,310,111	2,739,922
	·	22,578	1,310,111	2,739,922
Totals PMP User Stats for 2019Q1 (01/01/2019)	- 03/31/2019)			
	- 03/31/2019) Number of Providers	Number of Providers	Number of PMP Requests	Number of PMP Requests
	- 03/31/2019) Number of Providers Eligible	Number of Providers with PMP <u>Active</u>	Number of PMP Requests by Providers	Number of PMP Requests by Providers
PMP User Stats for 2019Q1 (01/01/2019	- 03/31/2019) Number of Providers Eligible for PMP Access	Number of Providers with PMP <u>Active</u> Access Privileges	Number of PMP Requests by Providers through <u>AWARxE</u> ™	Number of PMP Requests by Providers through <u>GATEWAY</u> ™
PMP User Stats for 2019Q1 (01/01/2019 PMP Role Title - Healthcare Provider	- 03/31/2019) Number of Providers Eligible for PMP Access (as of 03/31/2019)	Number of Providers with PMP <u>Active</u> Access Privileges (as of 03/31/2019)	Number of PMP Requests by Providers through <u>AWARxE</u> ™ During 2019Q1	Number of PMP Requests by Providers through <u>GATEWAY™</u> During 2019Q1
PMP User Stats for 2019Q1 (01/01/2019 PMP Role Title - Healthcare Provider Physician (MD, DO)	- 03/31/2019) Number of Providers Eligible for PMP Access (as of 03/31/2019) 13,047	Number of Providers with PMP Active Access Privileges (as of 03/31/2019) 8,748	Number of PMP Requests by Providers through <u>AWARxE™</u> During 2019Q1 373,300	Number of PMP Requests by Providers through <u>GATEWAY™</u> During 2019Q1 1,483,241
PMP User Stats for 2019Q1 (01/01/2019 PMP Role Title - Healthcare Provider Physician (MD, DO) Nurse Practitioner (APRN)	- 03/31/2019) Number of Providers Eligible for PMP Access (as of 03/31/2019) 13,047 3,322	Number of Providers with PMP <u>Active</u> Access Privileges (as of 03/31/2019) 8,748 2,575	Number of PMP Requests by Providers through <u>AWARxE™</u> During 2019Q1 373,300 88,031	Number of PMP Requests by Providers through <u>GATEWAY™</u> During 2019Q1 1,483,241 60,903
PMP User Stats for 2019Q1 (01/01/2019 PMP Role Title - Healthcare Provider Physician (MD, DO) Nurse Practitioner (APRN) Dentist (DDS)	- 03/31/2019) Number of Providers Eligible for PMP Access (as of 03/31/2019) 13,047 3,322 2,226	Number of Providers with PMP <u>Active</u> Access Privileges (as of 03/31/2019) 8,748 2,575 1,525	Number of PMP Requests by Providers through <u>AWARxE™</u> During 2019Q1 373,300 88,031 5,479	Number of PMP Requests by Providers through <u>GATEWAY</u> ™ During 2019Q1 1,483,241 60,903 22
PMP User Stats for 2019Q1 (01/01/2019 PMP Role Title - Healthcare Provider Physician (MD, DO) Nurse Practitioner (APRN)	- 03/31/2019) Number of Providers Eligible for PMP Access (as of 03/31/2019) 13,047 3,322	Number of Providers with PMP <u>Active</u> Access Privileges (as of 03/31/2019) 8,748 2,575	Number of PMP Requests by Providers through <u>AWARxE™</u> During 2019Q1 373,300 88,031	Number of PMP Requests by Providers through <u>GATEWAY™</u> During 2019Q1 1,483,241 60,903
PMP User Stats for 2019Q1 (01/01/2019 PMP Role Title - Healthcare Provider Physician (MD, DO) Nurse Practitioner (APRN) Dentist (DDS)	- 03/31/2019) Number of Providers Eligible for PMP Access (as of 03/31/2019) 13,047 3,322 2,226	Number of Providers with PMP <u>Active</u> Access Privileges (as of 03/31/2019) 8,748 2,575 1,525	Number of PMP Requests by Providers through <u>AWARxE™</u> During 2019Q1 373,300 88,031 5,479	Number of PMP Requests by Providers through <u>GATEWAY</u> ™ During 2019Q1 1,483,241 60,903 22
PMP User Stats for 2019Q1 (01/01/2019 PMP Role Title - Healthcare Provider Physician (MD, DO) Nurse Practitioner (APRN) Dentist (DDS) Physician Assistant (PA)	- 03/31/2019) Number of Providers Eligible for PMP Access (as of 03/31/2019) 13,047 3,322 2,226 895	Number of Providers with PMP <u>Active</u> Access Privileges (as of 03/31/2019) 8,748 2,575 1,525 668	Number of PMP Requests by Providers through <u>AWARXE™</u> During 2019Q1 373,300 88,031 5,479 27,013	Number of PMP Requests by Providers through <u>GATEWAY™</u> During 2019Q1 1,483,241 60,903 22 7,354
PMP Role Title - Healthcare Provider Physician (MD, DO) Nurse Practitioner (APRN) Dentist (DDS) Physician Assistant (PA) Optometrist (OD)	- 03/31/2019) Number of Providers Eligible for PMP Access (as of 03/31/2019) 13,047 3,322 2,226 895 359	Number of Providers with PMP Active Access Privileges (as of 03/31/2019) 8,748 2,575 1,525 668 155	Number of PMP Requests by Providers through <u>AWARXE™</u> During 2019Q1 373,300 88,031 5,479 27,013 15	Number of PMP Requests by Providers through GATEWAY™ During 2019Q1 1,483,241 60,903 22 7,354 0
PMP Role Title - Healthcare Provider Physician (MD, DO) Nurse Practitioner (APRN) Dentist (DDS) Physician Assistant (PA) Optometrist (OD) Podiatrist (DPM)	- 03/31/2019) Number of Providers Eligible for PMP Access (as of 03/31/2019) 13,047 3,322 2,226 895 359 163	Number of Providers with PMP Active Access Privileges (as of 03/31/2019) 8,748 2,575 1,525 668 155 112	Number of PMP Requests by Providers through AWARXE™ During 2019Q1 373,300 88,031 5,479 27,013 15 348	Number of PMP Requests by Providers through <u>GATEWAY™</u> During 2019Q1 1,483,241 60,903 22 7,354 0 0

4,189

854

22,163

8,894

NA

30,154

504,328

38,361

1,244,057

349,849

NA

1,901,657

8

NABP PMP InterConnect®

PMP Interstate Data Sharing

As of October 1, 2019, the Louisiana PMP is sharing with 29 states and the U.S. Military Health System – Department of Defense

Alabama

Alaska

Arizona

Arkansas

Connecticut

Delaware

D.C.

Florida

Georgia

Idaho

Kansas

Maine

Massachusetts

MHS-DOD

Michigan

Minnesota

Mississippi

Montana

Nevada

New Mexico

North Carolina

North Dakota

Oklahoma

Pennsylvania

South Carolina

South Dakota

Tennessee

Texas

Virginia

West Virginia

Interstate Data Sharing, Louisiana User Requests to Other State PMPs, 2019.09

Your state's search requests to another state and the type of response that was received. Map colored by the number of search responses from the disclosing state. Excludes Gateway requests.

A request is defined as a search for patient information generated from within AWARXE. A search response is defined as a return transaction that was generated due to a request:

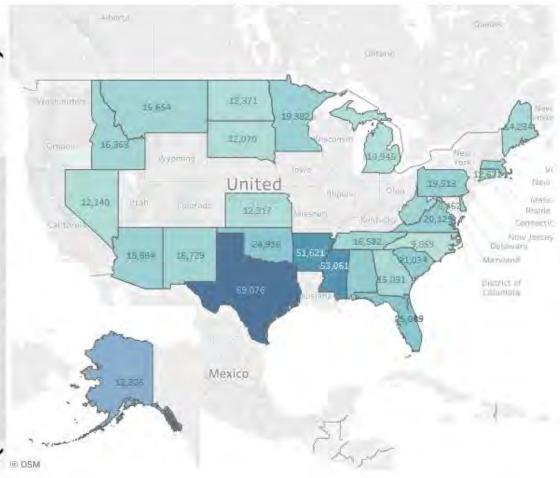
(Multiple values)

	77.77.77.77.77.77.77.77.77.77.77.77.77.
Disclosure Successful	Response Type

(Multiple values)

User: Role Groupings	User: Role	
(AII)	▼ (AII)	*

	Provided Data	Provided No Data	
riorido	941	24,720	
Georgia	99	14,992	^
Idaho	8	16,355	
Kansas	47	12,270	
Maine	2	14,232	
Massachusetts	27	19,712	
Michigan	27	10,918	
Military Health Sy	531	37,826	
Minnesota	17	19,365	
Mississippi	3,845	49,216	
Montana	10	16,644	
Nevada	23	12,117	
New Mexico	22	16,707	
North Carolina	59	9,800	
North Dakota	6	12,365	
Oklahoma	97	24,819	
Pennsylvania	81	19,432	
South Carolina	50	20,984	
South Dakota	22	12,048	
Tennessee	120	16,462	
Texas	3,084	65,992	
Virginia	58	20,067	
West Virginia	17	16,480	
Grand Total	10,031	622,872	~



Year

Month

2019

September

PMP INTERCONNECT

Reports

Interstate Data Sharing, Requests from Users in Other States for LA PMP Data, 2019.09

Role Groupings

(AII)

(AII)

Your state's disclosures by searching state and response type. Excludes

Gateway requests.

Map colored by number of disclosures from the searching state.

A disclosure is a system responses that return information related to PHI data from a PDMP system. This includes responses that contain patient records as well as those that indicate no records found.

Disclosure Successful		Response Type	₹× *
(Multiple values)	*	(Multiple values)	*

Year	2019	•
Month	September	

	Provided Data	Provided No Data
Horida	414	87,138
Georgia	85	35,719 ^
Idaho	9	2,173
Kansas	28	2,457
Maine	43	4,141
Massachusetts	51	22,461
Michigan	19	4,337
Military Health System	2	42
Minnesota	19	2,424
Mississippi	1,872	49,901
Montana		454
Nevada	53	24,633
New Mexico	7	2,145
North Carolina	39	10,002
North Dakota	17	2,930
Oklahoma	125	55,171
Pennsylvania	76	58,423
South Carolina	15	5,220
South Dakota	3	1,728
Tennessee	89	12,685
Texas	2,286	76,508
Virginia	69	10,886
Grand Total	6,909	661,744

louisiana Board of Pharmacy







Louisiana.gov > Louisiana Board of Pharmacy

ABOUT US | COMPLAINTS | FORMS & APPLICATIONS | PUBLIC LIBRARY | NEWS | LAWS & RULES | MEMBER LOGIF

Teki Sirei 💠 😑 GUEST LOGIN

PHARMACIES

ACT 220 -PHARMACEUTICAL COST

FOR CONSUMERS

MILITARY PERSONNEL PROCEDURES

FOR PHARMACY TECHNICIANS & TECHNICIAN CANDIDATES

FOR PHARMACY INTERNS

(CDS) CONTROLLED DANGEROUS SUBSTANCE LICENSES

(PMP) PRESCRIPTION MONITORING PROGR.

Prescription Monitoring Program (PMP) Information

To manage the technical aspects of the program, the Board has partnered with Appriss, Inc. They receive the transaction reports from all the dispensers, house the data on servers owned by the Board, and host the web portal for authorized direct access users. Appriss has also authored technical assistance documents as provided below.

Annual Program Reports: 2019 2018 2017 2016 2015 2014 2013 2012 2011 2010 2009

Report of Performance Audit for 2013-2016 by Louisiana Legislative Auditor

Additional information about various aspects of the program is provided through the following links.

General Information

Advisory Council

Statewide Integration of PMP into Electronic Health Record Systems

The Prescription Monitoring Program is implementing a statewide comprehensive platform for healthcare professionals to review patients' controlled substance prescription history more quickly and efficiently. The goal of the integration project is to minimize any workflow disruption by providing near-instant and seamless access to critical controlled substance prescription history information to both prescribers and pharmacists. This platform utilizes current PMP prescription data and transfers it into electronic health records (EHR) and pharmacy management systems. This statewide integration is a key component of Louisiana's ongoing efforts to address the opioid crisis. Accessing and viewing a patient's PMP report obtained through the integration platform complies with Louisiana's PMP Mandatory Use Law (R.S. 40:978). EHR and pharmacy management system representatives seeking. connection to the integration platform should complete the Louisiana NarxCare EHR & Pharmacy Management System Integration Request Form.

Discussion Guide

Introduction

Mandatory Use Law

Access & Disclosure of PMP Information

Practitioner Resources

Mandatory Use Law

- Prescriber or delegate shall access and review patient's record in PMP prior to initially prescribing any opioid and then every 90 days when therapy continues for more than 90 days.
- Mandate is enforced by professional licensing boards.
- There are five exceptions to this requirement:

Mandatory Use Law - Exceptions

- 1 Drug is prescribed for or administered to a hospice patient or to any other patient diagnosed with a terminal illness.
- 2 Drug is prescribed or administered for the treatment of cancer-related chronic or intractable pain.
- 3 Drug is ordered for or administered to a patient being treated in a hospital.

Mandatory Use Law - Exceptions

- 4 PMP is not functioning properly due to internal or external electronic issue. However, prescriber or delegate shall check PMP once accessibility is restored and note the cause for the delay in the patient's chart.
- 5 No more than a single 7-day supply of the drug is prescribed for or administered to the patient.

Discussion Guide

Introduction

Mandatory Use Law

Access & Disclosure of PMP Information

Practitioner Resources

Access to PMP Information

- Prescriber access privileges
 - > Automatically established with new or renewed CDS license
 - > Requires activation by prescriber visit web portal and confirm unique identifying information
- Prescriber delegates
 - > Prescriber may establish and de-activate delegate credentials; responsible for their activity

Access to PMP Information

- Protected health information, not subject to public or open record laws, and not subject to disclosure.
- Not available for civil subpoena; not discoverable; not admissible as evidence in any civil proceeding for any reason.
- Professional licensing agencies may use for administrative inquiries and proceedings.
- Law enforcement agencies may use for criminal proceedings, but only pursuant to warrants or subpoenas.

Direct Access to PMP Information

- Prescribers providing medical care to their patients;
- Dispensers providing care to their patients;
- Medicaid staff regarding program recipients;
- Medical examiners to investigate a person's death;
- Licensed substance abuse addiction counselor providing services to a client;
- Probation or parole officer monitoring an offender's compliance with terms of sentence;
- Epidemiologist with Dept. of Health for public health surveillance.

Indirect Access to PMP Information

- An individual may obtain their own information;
 - > Parent, legal guardian, or legal healthcare agents, for reviewing prescription history;
 - > Executor of estate, for reviewing prescription history
- Researchers may obtain de-identified information from the PMP staff.

Unlawful Access or Disclosure

- A person authorized to possess PMP data who accesses, discloses, or uses PMP information in violation of the PMP Law shall be referred to the appropriate professional licensing board AND the appropriate district attorney.
- Upon criminal conviction, the person may be imprisoned for not more than 5 years and may be fined for not more than \$5,000.

Discussion Guide

Introduction

Mandatory Use Law

Access & Disclosure of PMP Information

Practitioner Resources

Practitioner Resources

Prescriber prescription history

Prescriber report cards

Clinical alerts

Contact Information

PMP portal https://louisiana.pmpaware.net

LBP website <u>www.pharmacy.la.gov</u>

LBP email <u>info@pharmacy.la.gov</u>

Malcolm J Broussard

Executive Director

Louisiana Board of Pharmacy

Baton Rouge, Louisiana

mbroussard@pharmacy.la.gov