

DEA TOX

DRUG ENFORCEMENT ADMINISTRATION
TOXICOLOGY TESTING PROGRAM

QUARTERLY REPORT

3rd Quarter – 2021



U.S. Department of Justice
Drug Enforcement Administration
Diversion Control Division
Drug and Chemical Evaluation Section

Contents

Introduction	3
What's New?	3
Summary	4
Traditional Illicit Drugs	8
Prescription and Over the Counter Drugs	10
Dietary Supplement Stimulants	13
Precursors/Additives/Impurities	14
Contact Information	15

Introduction

The Drug Enforcement Administration's Toxicology Testing Program (DEA TOX) began in May 2019 as a surveillance program aimed at detecting new psychoactive substances within the United States. In response to the ongoing synthetic drug epidemic, the Drug Enforcement Administration (DEA) awarded a contract with the University of California at San Francisco (UCSF) to analyze biological samples generated from overdose victims of synthetic drugs.

In many cases, it can be difficult to ascertain the specific substance responsible for the overdose. The goal of DEA TOX is to connect symptom causation to the abuse of newly emerging synthetic drugs (e.g. synthetic cannabinoids, synthetic cathinones, new synthetic opioids, other hallucinogens, etc.).

DEA has reached out to local health departments, law enforcement partners, poison centers, drug court laboratories, hospitals and other medical facilities to offer testing of leftover or previously collected samples for analysis of synthetic drugs. DEA TOX is interested in patients thought to have ingested a synthetic drug, where the traditional drug screen has produced little or no viable options to explain the symptoms exhibited by the patient (alcohol and THC are exempted). DEA TOX may approve leftover un-used biological samples (or biological samples) for testing from a medical facility or law enforcement partner only.

Once DEA TOX is contacted (<u>DEATOX@DEA.GOV</u>) and upon approval by DEA of the request for testing of specific samples, the originating laboratory is invited to send their samples to the Clinical Toxicology and Environmental Biomonitoring (CTEB) Laboratory at UCSF. DEA covers the full cost of analysis for each sample approved for testing. Using liquid chromatography- quadrupole time-of-flight mass spectrometry, synthetic drugs identified within the samples are confirmed and quantified. The CTEB laboratory currently maintains a comprehensive drug library consisting of the following:

910 new psychoactive substances (NPS);
161 traditional illicit drugs (TID);
92 prescription or over-the-counter (OTC) drugs;
15 dietary supplement stimulants (DSS); and
Multiple precursor chemicals, additives or impurities (P/A/I)

This publication presents the results of cases analyzed and completed by the CTEB laboratory from July 1, 2021 through September 30, 2021.

What's New?

We have now included two new sets of data in the report:

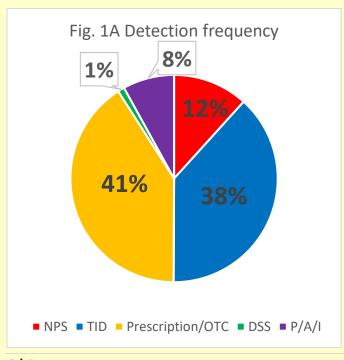
- Range of drug levels for NPS and TID detected in each type of biological sample analyzed; some ranges of P/A/I levels are also reported when requested
- Total number of each type of biological samples analyzed

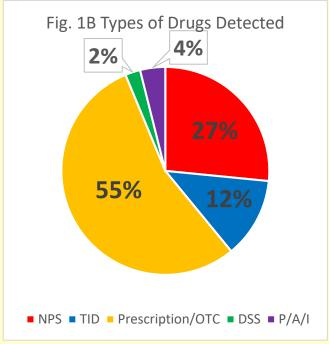
Summary

Between July 1, 2021 through September 30, 2021, 181 biological samples from 165 cases originating from seventeen states, namely Alabama (8), California (5), Delaware (1), Florida (1), Georgia (12), Kansas (1), Kentucky (26), New York (2), North Carolina (3), New Mexico (1), Oregon (4), Pennsylvania (49), Tennessee (38), Texas (3), VA (1), Washington (3), and Wisconsin (7), were submitted to DEA TOX. These samples were analyzed for NPS, TID, prescription or OTC drugs, DSS and P/A/I. The biological samples submitted consisted of 76 serum, 17 plasma, 51 whole blood, and 37 urine samples.

DEA TOX identified and confirmed a total of 1,358 substances that consisted of 159 NPS detections, 521 TID detections, 555 prescription or OTC drug detections, 14 DSS detections, and 109 P/A/I detections during this reporting period (Fig. 1A). While some drugs identified could be placed in more than one category, for purposes of this report and for consistency, DEA TOX placed such substances in a single category only. Substances that are not approved by the Food and Drug Administration for medical use within the U.S. are considered NPS.

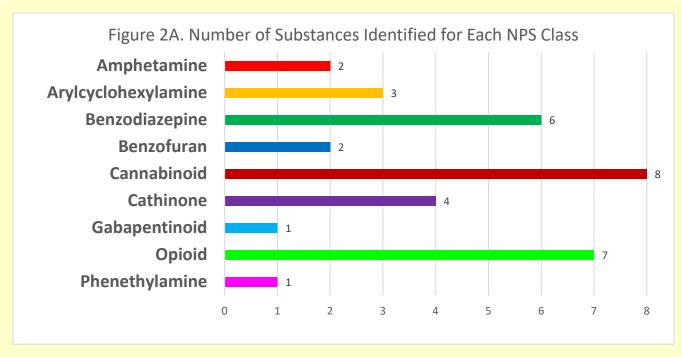
A breakdown of the 1,358 total drug and metabolite confirmations demonstrated 128 different drugs, which consisted of 34 NPS, 16 TID, 70 prescription and OTC drugs, 3 DSS, and 5 P/A/I (Fig. 1B).





New Psychoactive Substances

DEA TOX confirmed 159 detections comprising of 34 NPS§ (Table 1) from nine different classes of drugs (Figure 2A) in the third quarter of 2021. The total encounters for each NPS class are summarized in Figure 2B.



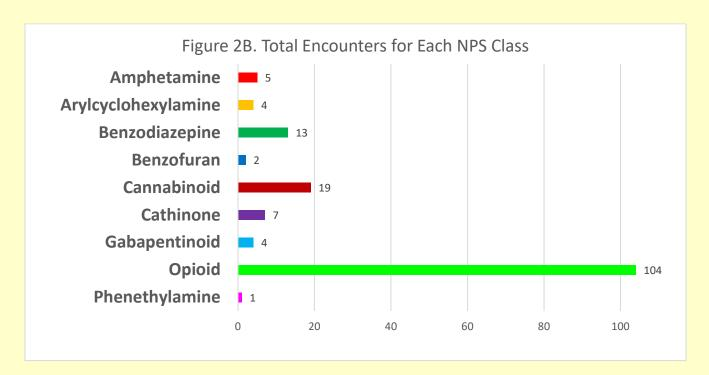


Table 1. NPS detected – 3rd Quarter 2021

				Confirmed Levels (ng/mL)**			L)**
Drug Class	Substance	Freq.	States Found*	S	Р	WB	C
	2-Fluoro-						
Amphetamines	methamphetamine	2	GA, WA	10.3		1.8	
	2,5-DMA	3	GA	1.8		5.6	
Arylcyclo- hexylamines	2-Fluoro						
	Deschloroketamine	2	GA, WA	5		0.8	
	4-Methoxy-PCP	1	GA			1670	
	Deschloro-N-ethyl						
	Ketamine	1	GA			0.4	
	Bromazolam	2	VA, WA	141		94.7	
	Clonazolam	1	DE		1.5		
	Etizolam	5	GA, TN(3), WA	6.8 - 11		1 - 13.4	
Benzodiazepines				0.2 -			
	Flualprazolam	2	WA	9.5			
	Flubromazepam	1	GA	1.6			
	Flubromazolam	2	GA, NC	3.4		4.4	
Benzofurans	5-MAPB	1	WA	109			
	6-APB	1	KY		11.4		
	11-nor-9-carboxy-delta-8-						109 -
	THC	4	TX(4)	31.6	929		292
	Delta-8-THC	1	TX		Qual		
	4CN-MDMB-BUTINACA						
	acid	1	GA			4.5	
	ADB-4en-PINACA	1	AL			1.1	
Cannabinoids	ADB-BINACA	1	AL			1.1	
Carriabiliolas	ADB-BUTINACA	6	AL(5), GA			0.4 - 34	
						0.5 -	
	ADB-P7AICA	2	GA, NC			1.1	
	CPMINACA acid						
	metabolite	1	WI				944
	MDMB-4en-PINACA	1	AL			0.6	
	MDMB-4en-PINACA acid	1	AL			3.3	
	Alpha-PipBP	1	KY				6.5
	Buphedrone	1	GA				Qual
Cathinones			2.4.	5.8 -		16.9 -	
	Eutylone	4	GA(4)	12.2		50.6	
	N-Ethyl Hexylone	1	KY				1.2

				Confirmed Levels (ng/mL)			
Drug Class	Substance	Freq.	States Found	S	Р	WB	U
Gabapentinoid	Phenibut	4	DE, GA(3)	200		366	Qual
	2-Methyl AP-237	3	DE, VA, WA	13.5	171	141	
	Acetyl Fentanyl	1	AL			0.9	
			GA, KY(3), NC, NM, OR, PA(12), TN(6),				
	Beta-hydroxy Fentanyl	26	WI	0.5-5.1	1.3	0.9-5	32.4
Onicida	Isotonitazene	1	TN			0.3	
Opioids	Metonitazene	8	TN (8)			1.5-6.9	
	Mitragynine	7	CA, GA, KY, TN(2), WA(2)	39-185		32-110	7-421
	7-OH Mitragynine	6	CA, GA, WA(2), WI(2)	6.5- 22.9		3.6	9-1430
	para-Fluorofentanyl	40	GA(2), KY, PA(15), TN(22)	0.3-2.8	Qual	0.7 – 49.9	
	Despropionyl para-fluoro-	.0	17 ((13)) 11 ((22)	0.0 2.0	Quui	13.3	
	fentanyl	12	KY, PA, TN(10)	0.7		0.1-2.2	
Phenethylamine	2C-P	1	NC	11.9			

^{*}AL – Alabama; CA – California; DE – Delaware; GA – Georgia; KY – Kentucky; NM – New Mexico; NY – New York; NC – North Carolina; OR – Oregon; PA – Pennsylvania; TN – Tennessee; TX – Texas; VA – Virginia; WA – Washington; WI – Wisconsin

§ - Parent drugs or metabolites are only counted once for the number of drugs detected in Tables 1-5. If only a metabolite is encountered in the absence of a parent drug, it will still be counted as a unique substance. Both parent drugs and metabolites are counted as detections.

^{**}S – Serum; P – Plasma; WB – Whole Blood; U – Urine; in cases where "Qual" is indicated, the level is <LLOQ (lower limit of quantification) but >LOD (limit of detection) of the method except for phenibut in urine where only qualitative analysis was performed.

Traditional Illicit Drugs

DEA TOX confirmed 521 detections comprising of 16 TIDs§ (Table 2) in the third quarter of 2021.

Table 2. TID detected -3^{rd} Quarter 2021

Drug Class Su	ubstance			Confirmed Levels (ng/mL)**			/
	ubstalice	Freq.	States Found*	S	Р	WB	U
	mphetamine IHMA	17	AL, GA, KY(3), OR, PA, TN (9), WA	27.3 - 405 1.7	48.3	5.4 - 63.1	304 - 73600
	MDA	1	WA	74.3			
	MDEA	1	KY	74.5	0.9		
	1DMA	1	WA	181	0.5		
M	1ethamphetamine	38	AL(3), GA(4), KY(7), NC(2), OR(2), PA(2), TN(17), WI GA, KY(2), NC,	2.6 - 1500	25.6 - 22100	0.8 - 1090	4.5 - 606000 6.9 -
	OH-Methamphetamine	5	OR	1.1	86	0.2	532
Arylcyclo- hexylamines Ke	etamine	12	KY(5), NM(2), TN(3), WI(2)			8.7	104- 38000
TH	1-nor-9-carboxy-delta-9- HC 1-OH delta-9-THC	31	CA, GA(4), KY(7), NC(2), NM(2), OR(3), PA(11), WA	19.7 - 213	58.6 - 193	23.5 - 561.1	110 - 1970 Qual
Ве	enzoylecgonine	52	DE, GA(5), KY(10), NC, NY(2), OR, PA(18), TN(9), VA, WI(4) DE, GA, KY(4),	0.5 - 1630	4.7 - 988	0. 2- 869	4.5 - 478000
Cocaine	ocaine	19	NC, PA(5), TN(4), WI(3)	0.6 - 108		2.2 - 119	5.8 - 40200
Co	ocaethylene	10	GA, KY(2), TN(5), WI(2)			Qual	Qual
Fo	cgonine Methyl Ester	43	DE, GA(4), KY(8), NC(2), NY(2), OR, PA(16), TN(4), WI(5)	Qual	Qual	Qual	Qual
	SD	1	OR	Quui	0.2	<u> </u>	Quui

Drug Enforcement Administration – Toxicology Testing Program

				Confirmed Levels (ng/mL)**			
Drug Class	Substance	Freq.	States Found*	S	P	WB	U
				0.4 -			
	6-acetyl morphine	9	PA(7), TN, WI	8.5		13.4	Qual
			KY, OR, PA(11),	0.2 -		0.1-	
	Codeine	18	TN(5)	1.1	Qual	3.5	136
			AL, FL, GA(9), KS,				
			KY(9), NC(2),				
			NM(2), NY(2),				
			OR(2), PA(42),				
		440	TN(34), WA(2)	0.2 -	0.2 -	0.2 -	4.2.204
	Fentanyl	110	WI(3)	39.6	18.2	122	1.3- 284
			GA(6), KY(9),				
			NC(3), NM(2),				
Opioids			NY(2), OR, PA(19), TN(17),	0.4 -		0.5 -	
	Norfentanyl	64	WA(2), WI(3)	16.7	69	449	7.8 - 798
	Nortentally	04	VVA(2), VVI(3)	10.7	09	443	450 -
	Hydrocodone	2	CA, KY				490
	Try drocodone		CA, KY(2), NC, NY,			0.7 -	3.3 -
	Hydromorphone	12	OR, TN(5), WI	8.9	65.7	4.4	1070
			GA(2), KY(2),				
			OR(2), PA(42),	0.3 -		0.5 -	7.6 -
	Morphine	59	TN(8), WA, WI(2)	26.9	0.2	56.5	2221
			GA, TN(6), VA,			0.9 -	1310 -
	Oxycodone	10	WI(2)	5.3		85.6	5600
							148 -
	Oxymorphone	3	TN, WI(2)			4.5	339

*AL – Alabama; CA – California; DE – Delaware; FL – Florida; GA – Georgia; KS – Kansas; KY – Kentucky; NM – New Mexico; NY – New York; NC – North Carolina; OR – Oregon; PA – Pennsylvania; TN – Tennessee; TX – Texas; VA – Virginia; WA – Washington; WI – Wisconsin

- **S Serum; P Plasma; WB Whole Blood; U Urine; in cases where "Qual" is indicated, the level is <LLOQ but >LOD of the method except for cocaethylene and ecgonine methyl ester where only qualitative analyses were performed.
- § Parent drugs or metabolites are only counted once for the number of drugs detected in Tables 1-5. If only a metabolite is encountered in the absence of a parent drug, it will still be counted as a unique substance. Both parent drugs and metabolites are counted as detections.

Prescription and Over the Counter Drugs

DEA TOX confirmed 555 detections comprising of 70 prescription or OTC drugs§ (Table 3) in the third quarter of 2021.

Table 3. Prescription or OTC drugs detected -3^{rd} Quarter 2021

Drug Class	Substance	Frequency	States Found*
Anesthetic	Lidocaine	48	GA(2), KY(2), PA(35), TN(8), TX
Antibiotic	Sulfomethoxazole	5	CA, KY(2), NM, OR
Anticonvulsants	Carbamazepine	1	GA
	Furosemide	2	CA, KY
			CA(2), DE, GA, KY(4), NM(2), OR, PA,
	Gabapentin	17	TN(3), WA, WI
	Lamotrigine	1	KY
	Amitriptyline	3	CA, PA, TN
	Bupropion	2	CA, KY
	Citalopram	9	CA, GA, KY(2), PA(2), TN(2), WI
	Doxepin	1	OR
	Nordoxepin	1	DE
	Fluoxetine	6	CA, KY, OR, PA, TN, TX
Antidepressants	Norfluoxetine	3	DE, CA, KY
Antidepressants	Nortriptyline	1	CA
	Paroxetine	1	TN
	Sertraline	6	CA, GA, TN(3), WI
	T	4.5	AL CA/2) CA I// NAA/2) DA/A) TN/2) M/
	Trazodone mCPP**	15	AL, CA(2), GA, KY, NM(2), PA(4), TN(3), WI
	Venlafaxine	14	AL, CA(3), GA, NM(2), PA(3), TN(3), WI
Antidiabetic		1	
	Metformin	3	CA, NM(2)
Antidiarrheal	Loperamide	3	KY, TN(2)
	Chlorpheniramine	4	TN(4)
Autibistominos	Dinhanhudramina	42	AL, GA, KY(4), NM(2), PA(3), TN(26), VA,
Antihistamines	Diphenhydramine	42	WI(4)
	Doxylamine	3	TN(3)
	Hydroxyzine	6	KY(2), PA(3), TN
	Aripiprazole	3	CA, GA(2)
Antipsychotics	Haloperidol Olanzapine	1	WI
		6	AL, GA(2), OR, TN(2)
	Risperidone	1	KY
Antiretrovirals	Emtricitabine	1	KY
A mod a lostica	Tenofovir	1	KY
Anxiolytic	Meprobamate	1	DE

Drug Enforcement Administration – Toxicology Testing Program							
Drug Class	Substance	Frequency	States Found*				
	Alprazolam	13	GA(3), KY, OR, TN(6), WA(2)				
	Alpha-Hydroxyalprazolam	2	KY, TN				
	Chlordiazepate	1	PA				
Ponzodiozoninos	Clonazepam	7	CA, DE, KY(2), PA, TN(2)				
	7-Aminoclonazepam	8	CA, DE, KY, PA, TN(4)				
	Desalkylflurazepam	1	VA				
	Diazepam	6	KY, PA(2), TN(3)				
Benzodiazepines	Nordiazepam	9	DE, KY(2), PA(2), TN(4)				
	Lorazepam	6	DE, KS, NM(2), OR(2)				
	Lormetazepam	1	DE				
	Midazolam	14	KS, KY(4), NM(2), NY(2), OR, PA(2), TX, WI				
	Mirtazapine	4	AL, PA, TN(2)				
	Oxazepam	4	KY, PA, TN(2)				
	Temazepam	1	PA				
	Amiodarone	3	GA, PA, TN				
	Atenolol	2	KY, TN				
	Atropine	4	CA, KY, PA, TN				
	Carvedilol	1	KY				
	Clonidine	50	KY, NM(2), PA(45), TN(2)				
Cardiovascular	Diltiazem	1	CA				
	Furosemide	1	CA				
	Lisinopril	3	NM, PA(2)				
	Metoprolol	6	CA(3), PA(2), TN				
	Propanolol	1	CA				
	Warfarin	1	CA				
Cough	Dextromethorphan	7	DE, KY, TN(3), TX, WI				
Suppressants	Dextrophan	7	DE, KY, TN(3), TX, WI				
	Norpseudoephedrine	3	CA, KY(2)				
Decongestants	Phenylephrine	2	KS, KY				
	Pseudoephedrine	1	KY				
	Baclofen	3	CA, PA, TN				
Muscle Relaxants	Cyclobenzaprine	3	GA, TN, WI				
	Methocarbamol	1	PA				
	Buprenorphine	7	CA, KY(2), NM, PA(2), WI				
	Norbuprenorphine	3	KY(2), NM				
	Methadone	17	CA, KY(2), OR(2), PA(12)				
	EDDP	14	CA, KY, OR(2), PA(10)				
Opioids	EMDP	5	OR, PA(4)				
	Naloxone	31	DE, GA(4), KS, KY(6), NM, PA(10), TN(8)				
	Naltrexone	1	CA				
	Tramadol	17	GA, KY(2), PA(9), TN(4), WI				

Desmethyl-cis-tramadol

GA, PA(3), TN(2), WI

Drug Class	Substance	Frequency	States Found*
			AL, CA(4), GA(4), KY(10), NC(2), NM,
Pain Relievers	Acetaminophen	49	NY(2), PA(12), TN(7), WA(2), WI(4)
	Naproxen	8	CA, GA, KY, PA(4), TN
Respiratory	Albuterol	4	KY, PA(3)
Stimulant	Ephedrine	2	GA, KY
Tuberculostatic	Levofloxacin	1	TN

*AL – Alabama; CA – California; DE – Delaware; GA – Georgia; KS – Kansas; KY – Kentucky; NM – New Mexico; NY – New York; NC – North Carolina; OR – Oregon; PA – Pennsylvania; TN – Tennessee; TX – Texas; VA – Virginia; WA – Washington; WI – Wisconsin

§ - Parent drugs or metabolites are only counted once for the number of drugs detected in Tables 1-5. If only a metabolite is encountered in the absence of a parent drug, it will still be counted as a unique substance. Both parent drugs and metabolites are counted as detections.

^{**}mCPP is an expected metabolite of trazadone

Dietary Supplement Stimulants

DEA TOX confirmed 14 detections comprising of three DSS (Table 4) in the third quarter of 2021.

Table 4. DSS detected – 3rd Quarter 2021

Drug Class	Substance	Frequency	States Found*
	Hordenine	1	KY
DSS	PEA	7	CA(2), GA, KY(2), NC, TN
	Synephrine	6	KY(3), NY(2), WI

*CA – California; GA – Georgia; KY – Kentucky; NY – New York; NC – North Carolina; TN – Tennessee; WI – Wisconsin

Precursors/Additives/Impurities

DEA TOX confirmed 109 detections comprising of five P/A/I (Table 5) in the third quarter of 2021.

Table 5. P/A/I detected – 3rd Quarter 2021

				Confirmed Levels (ng/mL)**			
Drug Class	Substance	Frequency	States Found	S	P	WB	U
			AL(5), KY(2),	1.6 -			
	Phenacetin	19	PA(4), TN(7), WI	10.7		0.1 43.9	Qual
Additive	Promethazine	2	KY, WA	Qual	Qual		
				1.2 -			
	Xylazine	47	PA	55.8			
Impurity	N,N-dimethyl-					0.8 -	
ППрипту	amphetamine	4	GA(2), TN(2)	145		24.7	
			FL (1), GA(4),				
Precursor			KY(3), NC, NY,				
			PA(5), TN(20),	0.2 -		0.2 -	
	4-ANPP	37	WI(2)	12.6	0.1	20.6	1.0 - 6.0

^{*}AL – Alabama; FL – Florida; GA – Georgia; KY – Kentucky; NC – North Carolina; NY – New York; PA – Pennsylvania; TN – Tennessee; VA – Virginia; WA – Washington; WI – Wisconsin

^{**}S – Serum; P – Plasma; WB – Whole Blood; U – Urine; in cases where "Qual" is indicated, only qualitative analyses were performed.

Contact Information

We invite medical and law enforcement facilities to contact our program if you encounter an overdose of a suspected synthetic drug and desire to have any leftover biological samples (blood preferred) analyzed further for such synthetic substances.

• Sample Qualifications:

 Patients thought to have ingested a synthetic drug, where the traditional drug screen has produced little or no viable options to explain the symptoms exhibited by the patient (alcohol and THC are exempted).

How to Contact Us and Send Your Samples:

- Once the above qualifications are satisfied:
 - Email <u>DEATOX@DEA.GOV</u> with a brief description of the case (including initial toxicology screen and history) and a request for testing.
 - DEA will respond to each inquiry, and if approved, will send the instructions for packing and shipping of sample(s) to UCSF.
 - The main reason for disapproval of a case would be the identification of substances including methamphetamine, heroin, fentanyl, cocaine, LSD, PCP etc. in a routine toxicology screening at your facility.
 - This program's goal is to connect symptom causation to abuse of newly emerging synthetic drugs (e.g. synthetic cannabinoids, synthetic cathinones, fentanyl-related substances, other hallucinogens etc.).
- Ensure that you de-identify and label the sample with a numerical value, sex, date of birth or age, and the date and time the sample was collected in accordance with the labeling instructions (sent with shipping instructions).
- Keep a master list of the patients and the numerical values you allocated to each sample at your institution.

Cost of Sample Analysis:

- DEA will cover the full cost of testing the patient samples.
 - The sender will only be responsible for paying for packing and shipping samples to UCSF.

• Turn-around Time:

• Results are expected within three weeks of receipt of the sample at UCSF except in rare occurrences when a novel substance is identified.

PUBLIC DOMAIN NOTICE

All material appearing in this publication is in the public domain and may be reproduced or copied without permission from the DEA. However, this publication may *not* be reproduced or distributed for a fee without the specific, written authorization of the U.S. Drug Enforcement Administration, U.S. Department of Justice. Citation of the source is appreciated.

Suggested citation:

U.S. Drug Enforcement Administration, Diversion Control Division. (2021). *DEA TOX: Quarterly Report* -3^{rd} *Quarter 2021*. Springfield, VA: U.S. Drug Enforcement Administration.

OBTAINING COPIES OF THIS PUBLICATION

Electronic copies of this publication can be downloaded from the DEA TOX website at:

https://www.deadiversion.usdoj.gov/dea_tox/index.html.

This report was produced in conjunction with the CTEB laboratory at UCSF.



DEA PRB 12-14-21-51